


Banking union and financial integration in Europe

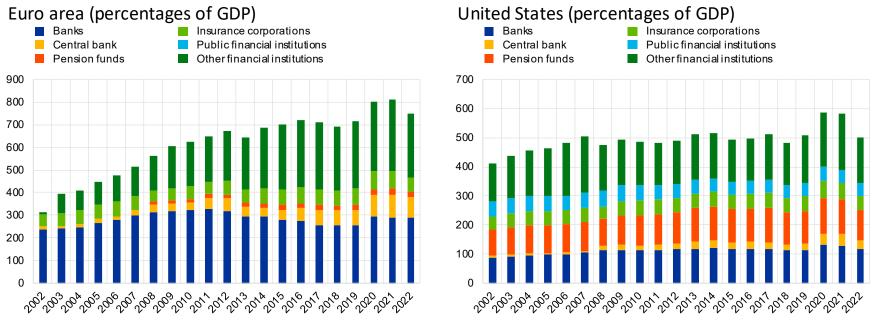
Where do we stand?



Claudia Buch
Chair of the Supervisory Board of the ECB

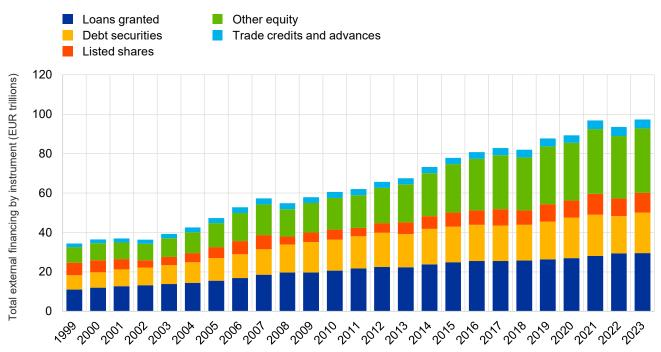
Integration of European financial markets: slow but gradual progress

Total financial assets relative to GDP have increased over time and are higher in the euro area than in the United States.



Source: Financial Stability Board (2023), "Global monitoring report on non-bank financial intermediation 2023", 18 December 2023.

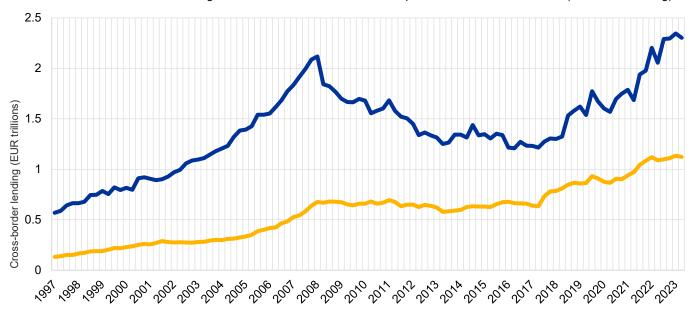
Bank loans account for about 30% of funding of euro area corporates.



Sources: Securities Holdings Statistics (SHSS), Centralised Securities Database (CSDB), ECB Statistical Data Warehouse and ECB calculations.

While cross-border lending within the euro area has increased over time ...

- Cross-border interbank lending within the euro area
- Cross-border bank lending to households and non-financial corporations within the euro area (retail bank lending)

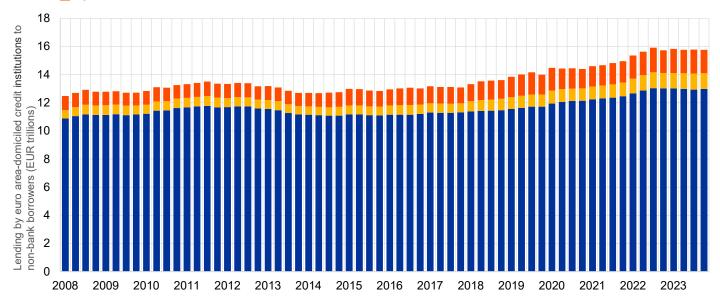


Source: ECB.

Notes:. See ECB (2022), <u>Financial Integration and Structure in the Euro Area</u>, April, p.57. For more discussion on the interpretation of these indicators, also see Special Feature A "Financial integration and risk sharing in a monetary union" in ECB (2016), <u>Financial integration in Europe</u>, April.

... lending by euro area credit institutions to non-bank borrowers remains predominantly domestic.

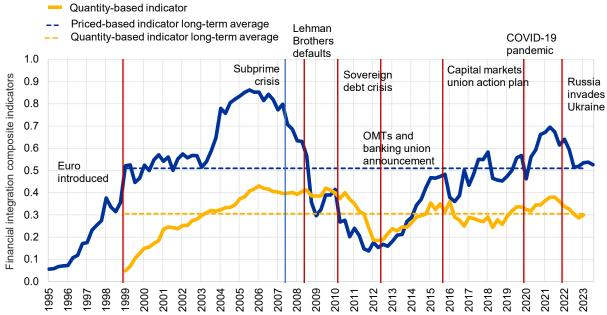
- Domestic within the euro area
- Cross-border within the euro area
- Outside of the euro area



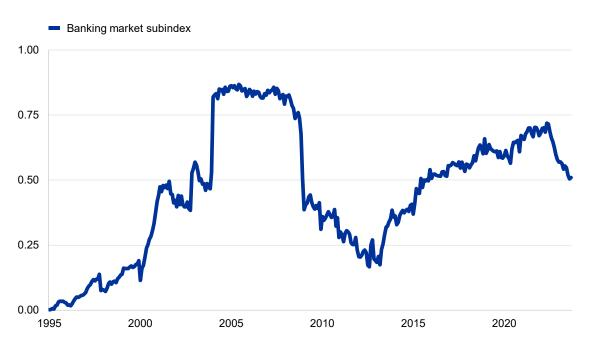
Source: ECB calculations.

Notes: Euro area loans to non-MFIs by domicile of financing provider

Indicators of financial integration have increased compared to the 1990s but remain below full potential.



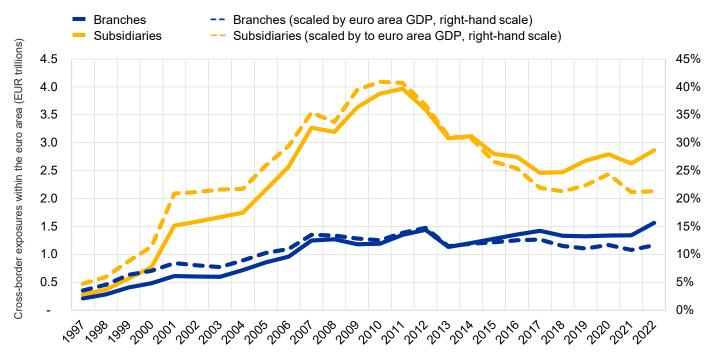
The convergence of bank lending and deposit rates is now higher than in the mid-1990s.



Source: FCB

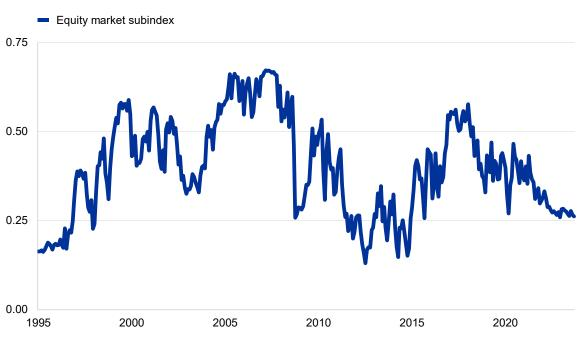
Notes: The ECB's banking market sub-index aggregates indicators of cross-country dispersions of interest rates on new loans to households (for consumer credit and total loans) and non-financial corporations, as well as indicators of cross-country dispersions of deposit rates for households and non-financial corporations on deposits with agreed maturities. See ECB (2022), <u>Financial Integration and Structure in the Euro Area</u>, April, p.42.

Subsidiaries of banks remain more important than cross-border branches.



Source: ECB Structural financial indicators and ECB calculations.

Equity markets do not show strong tendencies of price convergence ...

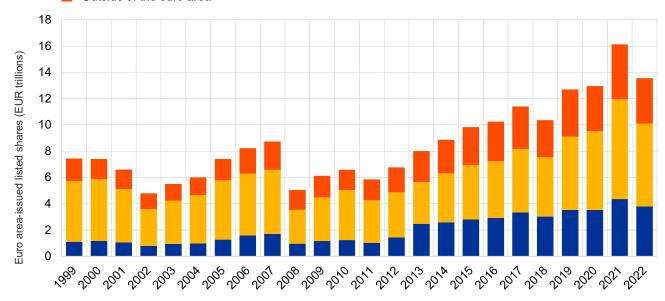


Source: ECB.

Notes: The ECB's equity market sub-index aggregates measures of industry-level valuation differentials across countries and differences between the cross-sectional dispersions in sector and country index returns. See ECB (2022), Financial Integration and Structure in the Euro Area, April, p.42.

... while euro area-issued listed shares are predominantly held by non-residents.

- Domestic within the euro area
- Cross-border within the euro area
- Outside of the euro area



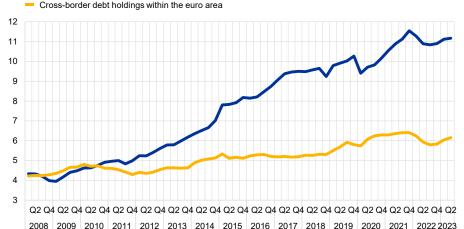
Source: ECB calculations.

Notes: Euro area issued listed shares by domicile of financing provider.

Foreign shareholdings and foreign direct investment within the euro area have more than doubled since 2008

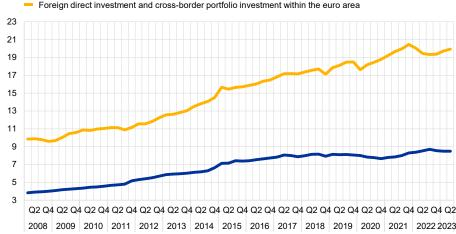


Cross-border equity holdings within the euro area



Foreign direct investment with the euro area (EUR trillions)

Foreign direct investment within the euro area

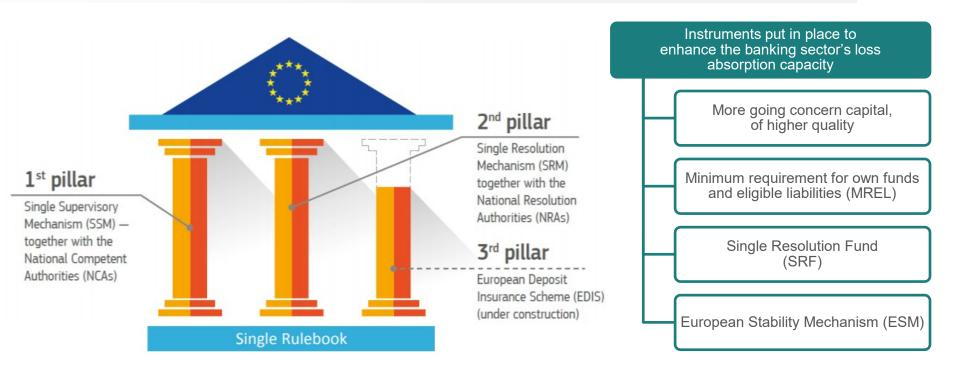


Source: ECB.

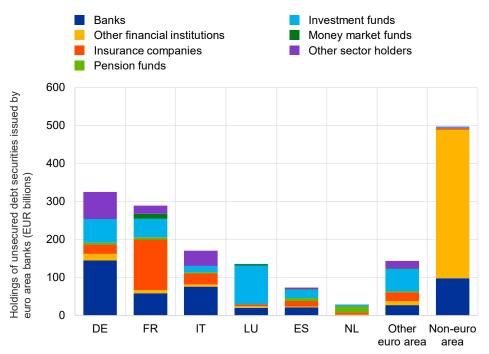
Notes: Under equity holdings, both portfolio and direct investment holdings are considered. For debt securities, only portfolio investment is considered, since debt securities are not available for FDI (only total "debt instruments"). Intra-euro area FDI is calculated as the average of asset and liability positions to account for possible asymmetries. For portfolio investment, only the asset side is used since liabilities are not reported due to the custodial bias. See ECB (2022), *Financial Integration and Structure in the Euro Area*, April, p.56.

Risk sharing in the banking union

Architecture of the banking union



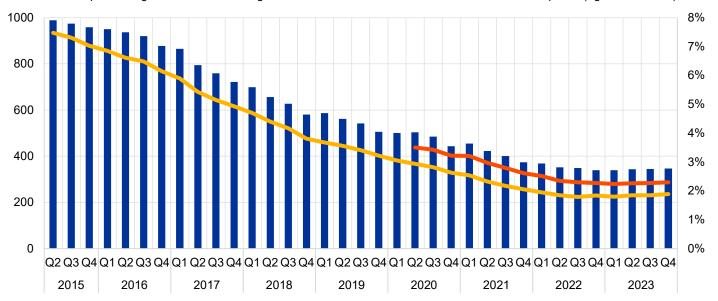
A large share of unsecured debt securities issued by euro area banks is held outside of the banking sector and outside of Europe.



Sources: Anacredit, Centralised Securities Database and ECB calculations.

Non-performing loans have declined significantly during the first decade of the banking union.

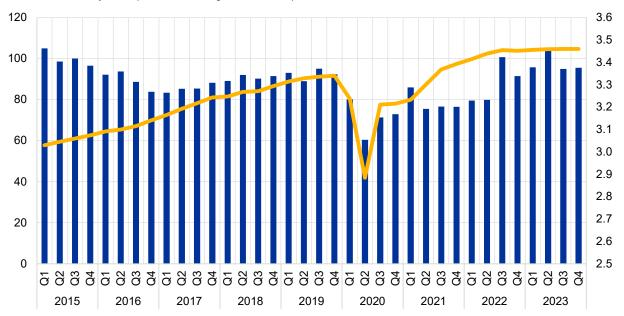
- Non-performing loans, including cash balances at central banks and other demand deposits (EUR bn, left-hand scale)
- Non-performing loans ratio, including cash balances at central banks and other demand deposits (right-hand scale)
- Non-performing loans ratio, excluding cash balances at central banks and other demand deposits (right-hand scale)



Source: ECB Supervisory banking statistics. Significant institutions, evolution of non-performing loans.

Declarations of bankruptcies in the EU have fallen sharply during the Covid recession.

- Bankruptcy declarations (indexed at 100 in 2015, left-hand scale)
- Quarterly GDP (EUR trillions, right-hand scale)



Sources: Eurostat Short-term business statistics "Business registration and bankruptcy index" and ECB.